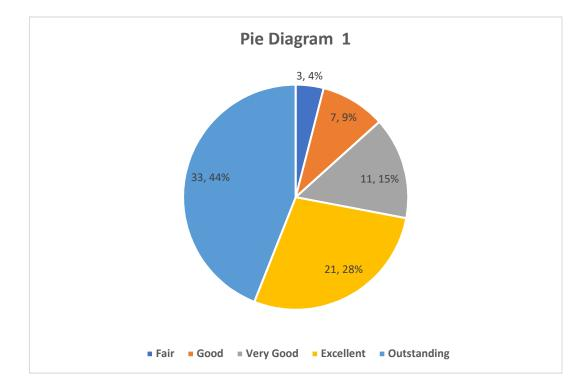
ALUMNAI FEEDBACK ABOUT COLLEG FOR THE ACADEMIC YEAR 2018-19

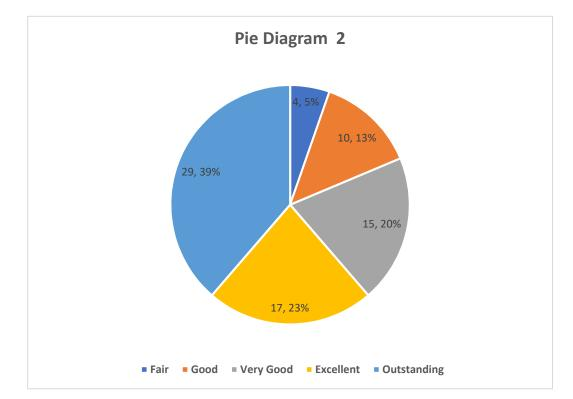
1 Motivation to come back to College

Sr. No	Description	Total	Percentage
1	Fair	3	4%
2	Good	7	9%
3	Very Good	11	15%
4	Excellent	21	28%
5	Outstanding	33	44%
	Total:	75	100%



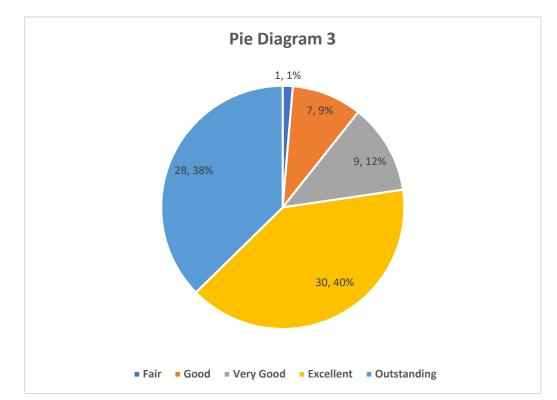
2 Clarity of expectations from the Alumni

Sr. No	Description	Total	Percentage
	Column1	Column2	Column3
1	Fair	4	5%
2	Good	10	13%
3	Very Good	15	20%
4	Excellent	17	23%
5	Outstanding	29	39%
	Total:	75	100%



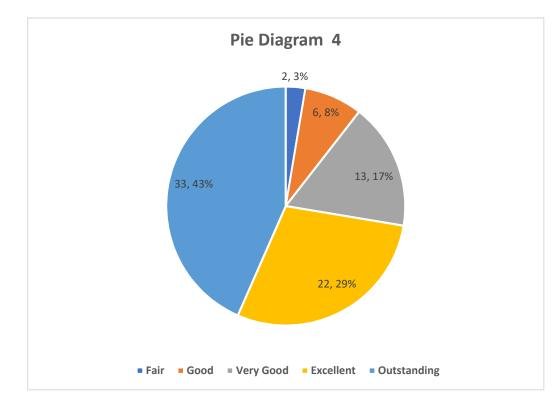
3 Stimulation for youe support

Sr. No	Description	Total	Percentage
	Column1	Column2	Column3
1	Fair	1	1%
2	Good	7	9%
3	Very Good	9	12%
4	Excellent	30	40%
5	Outstanding	28	38%
	Total:	75	100%



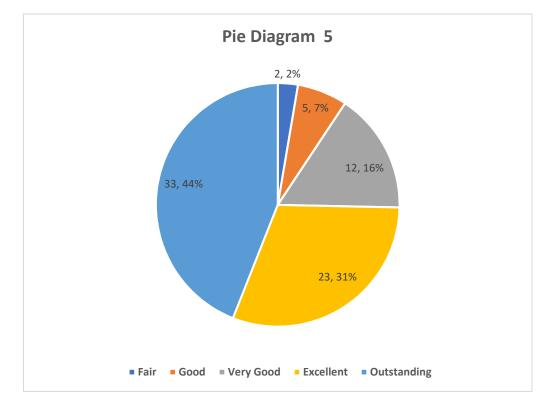
4 Opportunity for active participation

Sr. No	Description	Total	Percentage
	Column1	Column2	Column3
1	Fair	2	3%
2	Good	6	8%
3	Very Good	13	17%
4	Excellent	22	29%
5	Outstanding	33	43%
	Total:	76	100%



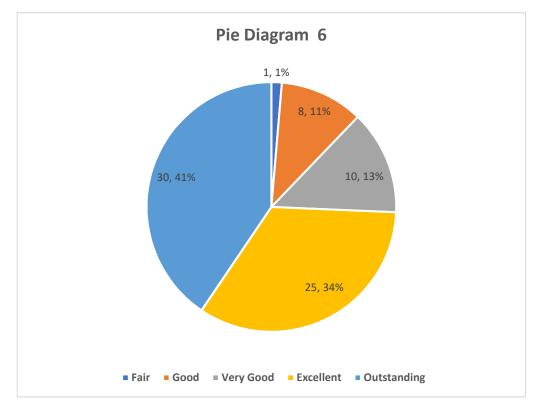
Provision for Resources

Sr. No	Description	Total	Percentage
	Column1	Column2	%
1	Fair	2	2%
2	Good	5	7%
3	Very Good	12	16%
4	Excellent	23	31%
5	Outstanding	33	44%
	Total:	75	100%



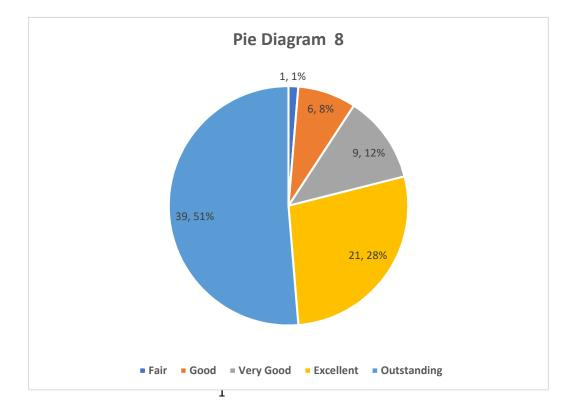
6 Availability of Congenial Atmosphere

Sr. No	Description	Total	Percentage
	Column1	Column2	%
1	Fair	1	1%
2	Good	8	11%
3	Very Good	10	13%
4	Excellent	25	34%
5	Outstanding	30	41%
	Total:	74	100%



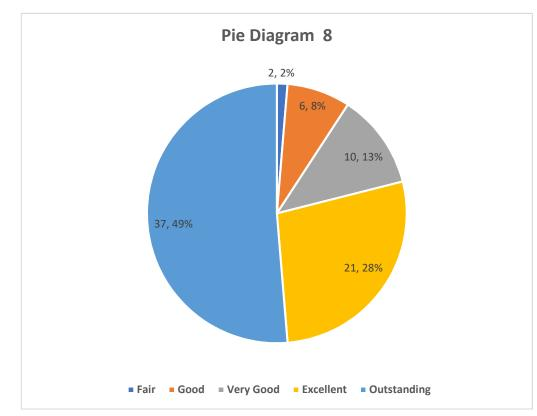
7 Willingness to offer help and advice

Sr. No	Description	Total	Percentage
	Column1	Column2	%
1	Fair	1	1%
2	Good	6	8%
3	Very Good	9	12%
4	Excellent	21	28%
5	Outstanding	39	51%
	Total:	76	100%



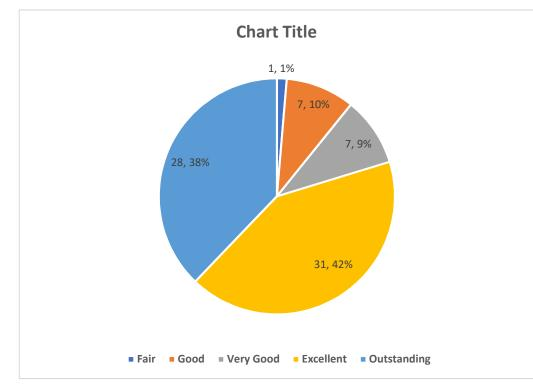
8 Respect and concern shown towards you

Sr. No	Description	Total	Percentage
	Column1	Column2	%
1	Fair	2	2%
2	Good	6	8%
3	Very Good	10	13%
4	Excellent	21	28%
5	Outstanding	37	49%
	Total:	76	100%



9 Feedback provided on your work

Sr. No	Description	Total	Percentage
	Column1	Column2	%
1	Fair	1	1%
2	Good	7	10%
3	Very Good	7	9%
4	Excellent	31	42%
5	Outstanding	28	38%
	Total:	74	100%



10 Implementation of suggestions made by you

Sr. No	Description	Total	Percentage
	Column1	Column2	%
1	Fair	1	1%
2	Good	5	7%
3	Very Good	14	18%
4	Excellent	24	32%
5	Outstanding	32	42%
	Total:	76	100%

